OAKLAND NURSERIES

5 Easy Steps Toward A Beautiful Lawn

In just 5 easy steps, Oakland Premium Products give you professional results without having to pay for professional lawn care.

Each of the lawn care products in the five step program is specially formulated to deliver beautiful results season after season. Carefully follow the enclosed steps listed on the inside. Pay particular attention to weather and climate conditions that could affect your application timing.

* PERFORMANCE GUARANTEE:

If for any reason you are not satisfied with the results of this quality product, return the bag with proof of purchase for a full refund. About




Oakland Nursery was founded in 1940 on Maize Pike in Columbus, Ohio. The nursery was relocated in 1950 by its founder, Gustav Reiner, to its current location on Oakland Park Avenue.

In 1990, Oakland opened another retail complex in the city of Delaware and in 2005, a complex in the city of Dublin. The Columbus, Delaware and Dublin retail complexes combined make the meaning of the motto "23 Acres of Gardening Pleasure" a reality.

Today, Oakland Nursery is a diversified company that not only sells horticultural products, but designs and installs living landscapes. We offer retail delivery, plant installation, irrigation installation, and interiorscape services in our quest of being a total horticultural entity.

Visit us on our Web site: www.oaklandnursery.com or at one of our 3 locations:








Specially formulated for Central Ohio

Performance Guaranteed*

www.oaklandnursery.com



Step 1: Early Spring Crabgrass Preventer With Lawn Food

Contains Dimension Post-emergent Herbicide.

Pre-emergent control of crabgrass. Provides a quick, deep springtime greening.

Extended greening from controlled-release nitrogen.

For use on established turf grasses. Contains 30-3-4 plant food.

Apply in early Spring before crabgrass germinates (when surface soil temperatures reach 55 for three consecutive days or more). One 17 lb. bag covers 5,000 sq. feet.



Step 2: Late Spring Weed & Feed

Contains TRIMEC Post-emergent Herbicide.

Fertilizes for a quick deep greening.

Post-emergent control of over 140 broadleaf and vinetype weeds; controls dandelion, plantains and many more.

Extended greening from controlledrelease nitrogen.

Contains 25-3-9 plant food.

Apply in late Spring or early Summer (about 4-6 weeks after application of Crabgrass Preventer). One 18 lb. bag covers 5,000 sq. feet.

<section-header><text><image><text><text><text><text><text>

o AKLAND

NURSERIES


Step 3: Summer Insect Control

Contains 0.058% BIFENTHRIN NINsecticide.

Insecticide controls a variety of insects on residential lawns.

Effective formula provides broad spectrum insect control and kills crickets, fleas, ants, ticks, chiggers, sod web worm chinch bugs and more.

One 10 lb. Bag covers up to 5,000 sq. feet.



Step 4: Summer Lawn Food

Premium Fertilizer Formulation.

Fertilizes for a quick deep greening.

Extended greening from controlled-release nitrogen.

For use on all turf grasses.

Contains 30-5-10 plant food.

Apply in late Summer and every 4-6 weeks throughout the growing season. One 17 lb. bag covers 5,000 sq. feet.



Step 5: Winterizer & New Lawn Starter

Contains Iron & Sulfur.

Stimulates root growth.

Helps promote winter hardiness.

Contains 18-22-10 plant food.

Apply in Fall OR when seeding a new lawn or laying sod. One 17 lb. bag covers 5,000 sq. feet.